Specifications

Speaker

Coaxial 2-way: Woofer 16×24 cm, polypropylene cone type Tweeter 3.5 cm,

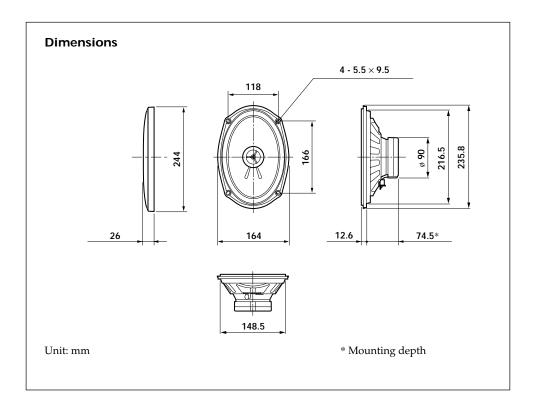
PEI, balance dome type

Maximum input power 160 W Rated input power 40 W

Rated input power Impedance 4 ohms Sensitivity 90 dB/W/m Frequency response $30 - 30,000 \; Hz$

Approx. 1,065 g per speaker

Design and specifications are subject to change without notice.





3-046-194**-11** (1)

16 × 24cm Coaxial 2-way Speaker

Instructions

XS-F6920SL

Sony Corporation © 2000 Printed in China

Precautions

- \bullet Do not continuously drive the speaker system over the power handling capacity.
- Keep recorded tapes, watches, and personal credit cards using magnetic coding away from the speaker system to protect them from damage caused by the magnets in the speakers.

If you cannot find an appropriate mounting location, consult your car dealer or your nearest Sony dealer before mounting.



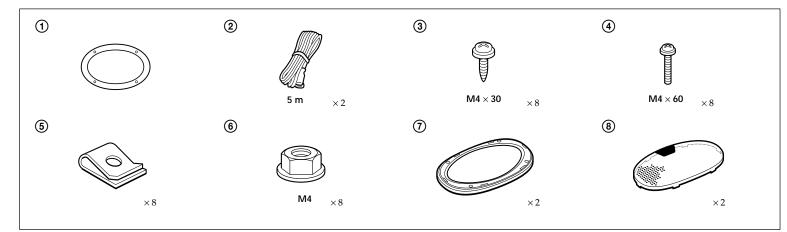
Mounting

Before Mounting

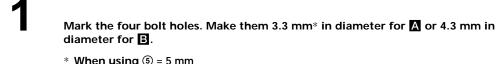
- \bullet A depth of at least 74.5 mm is required for mounting the woofer. Keep the following in mind when choosing a mounting location.
- A hole may already be provided in the metal frame of the front door.
- Make sure that the speaker does not hinder the movement of torsion bar springs, etc. of the trunk
- \bullet The speaker should not touch the window or the

If you cannot find an appropriate mounting location, check with your car dealer or consult the nearest Sony dealer.

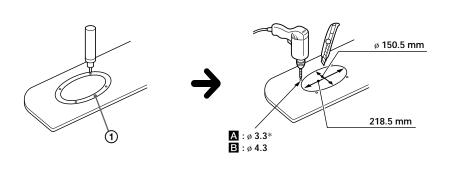
Parts List



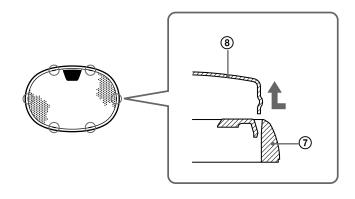
Mounting example

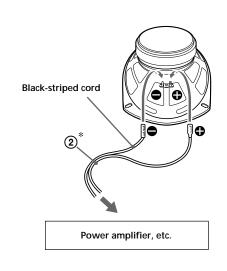


* When using (5) = 5 mm

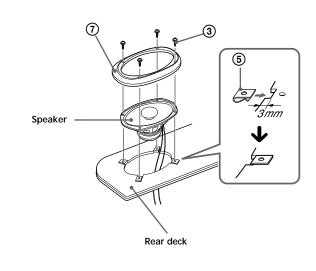


Remove the grille net.

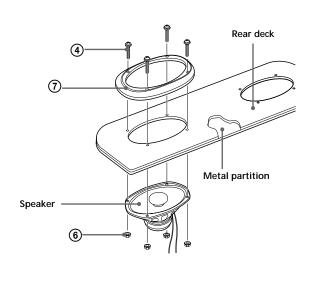




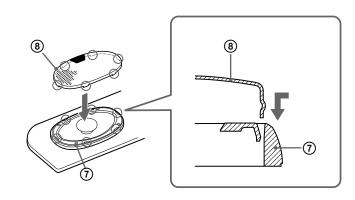
* White cord — Left speaker Grey cord — Right speaker Mounting from the car interior (Top mounting)



Mounting from the trunk (Buttom mounting)



Press and insert the edges of the grille net.



How to remove the grille net

